UTA Board of Trustees Meeting

December 4, 2019



Call to Order and Opening Remarks



Pledge of Allegiance



Safety First Minute



Watch Out for Fire-Starters



SAFETY & SECURITY

Public Comment Period



Public Comment Guidelines

- Each comment will be limited to two minutes per citizen or five minutes per group representative
- No handouts allowed



Consent Agenda

- a. Approval of November 18, 2019 Special Board Meeting Minutes
- b. Approval of November 20, 2019 Board Meeting Minutes
- c. Fare Contract Revised Ski Bus Pass Agreement, Sundance Ski Resort
- d. Revision of UTA Policy 6.7.7.3 Vacation for Administrative Employees



Recommended Action (by acclamation)

Motion to approve



Agency Report



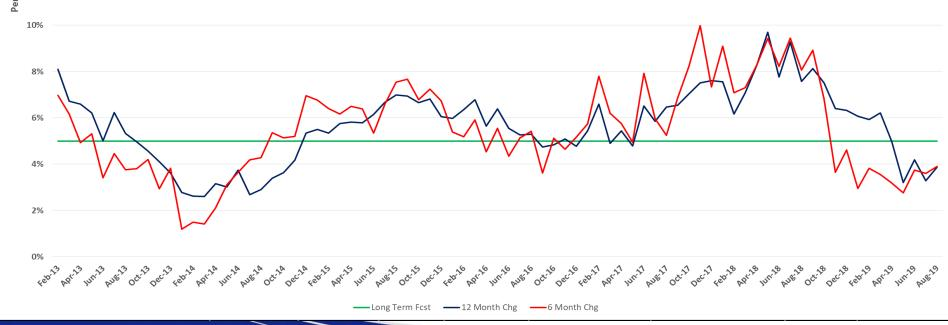
Financial Report - October 2019



October 2019 Dashboard

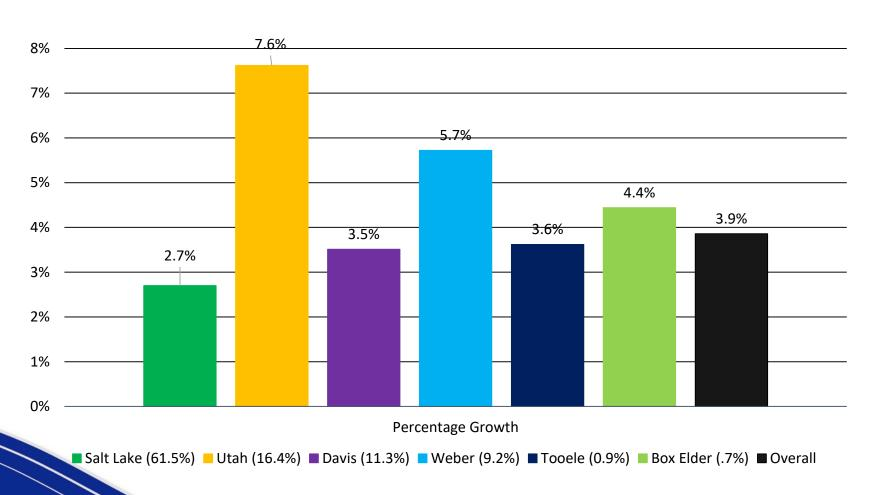
					F	av/				1	Fav/		
Financial Metrics	Oc	t Actual	Oct	t Budget	(U	nfav)	%	YTD Actual	YTD Budget	(U	Infav)		%
Sales Tax (Aug'19 mm \$)	\$	27.2	\$	28.1	\$	(0.92)	-3.3%	\$ 198.9	\$ 196.8	\$	2.17		1.1%
Fare Revenue (mm)	\$	4.8	\$	4.4	\$	0.33	7.5%	\$ 44.5	\$ 44.4	\$	0.04		0.1%
Operating Exp (mm)	\$	24.6	\$	25.0	\$	0.40	1.6%	\$ 235.4	\$ 245.0	\$	9.59		3.9%
Subsidy Per Rider (SPR)	\$	4.67	\$	5.50	\$	0.83	15.1%	\$ 5.15	\$ 5.50	\$	0.35		6.4%
UTA Diesel Price (\$/gal)	\$	2.24	\$	2.50	\$	0.26	10.4%	\$ 2.06	\$ 2.50	\$	0.44		17.5%
Operating Metrics	Oc	t Actual	C	Oct-18	F/	/ (UF)	%	YTD Actual	YTD 2018	F,	/ (UF)		%
Ridership (mm)		4.26		4.19		0.1	1.5%	37.11	37.05		0.1	0	0.2%
Alternative Fuels	CNO	G Price (D	iesel (Gal Equiv)	\$	2.15							



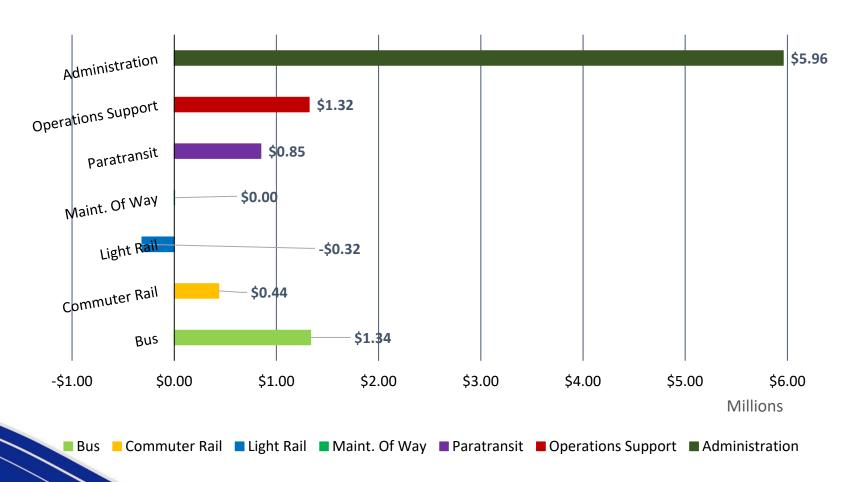


Sales Tax Collections

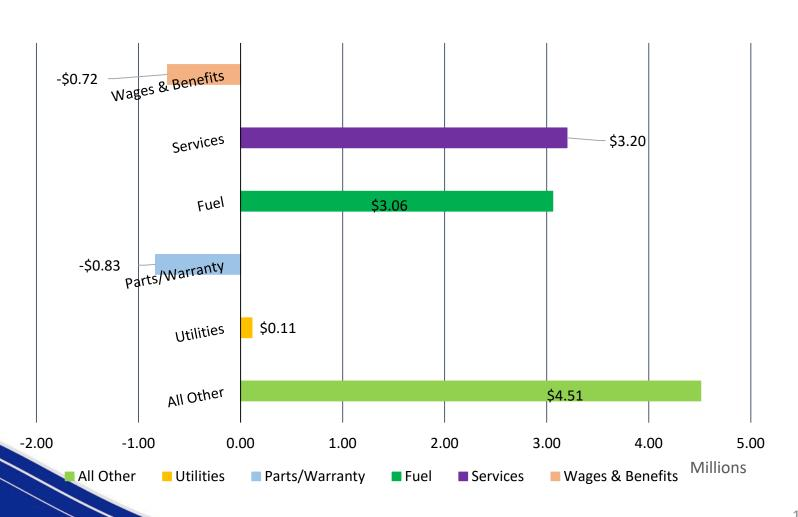
(2019 over 2018 for 12 months ended October 31)



YTD 2019 Expense Thru October 31 Variance by Mode



YTD 2019 Expense Thru October 31 Variance by Type



Contracts, Disbursements, and Grants

- a. Change Order: ADA Paratransit Services Contract Extension (MV Public Transportation, Inc.)
- b. Change Order: ADA Paratransit Services Contract Extension (United Way of Utah County)
- c. Change Order: On Call Maintenance Task Order #92 On-Route Bus Charging Equipment, Phase 2 (Stacy and Witbeck)
- d. Grant Opportunity: CMAQ/STP/TAP WFRC Concept Report Submittals for Ogden/Layton Area Projects



Service and Fare Approvals

- a. Sponsored Fare Agreement with Ogden City for the Ogden Trolley (Route 601 Circulator Bus Service)
- b. Sponsored Fare Agreement with Layton City Corporation for the Midtown Trolley (Route 628)
- c. Ski Bus Agreements for 2019-20 Winter Season (SMGH Management/Powder Mountain, Snowbasin Resort Company, Davis County, and Morgan County)
- d. Discount Ski Bus Pass Agreement with Visit Ogden for 2019-20 Winter Season



Discussion Items



Customer Service Report





UTA



CONTACT CENTER AGENTS

Incoming Calls

- 250,000 calls a year
- Average talk time 139 seconds per call
- Average customer wait time 19 seconds

Goals and KPI's (YTD)

■80% of ca	alls answered	l in 20	seconds:
	3115 4115 VV CI CG	111 2	500011451

■ Keep abandon level between 3% and 6%:

• Quality Assurance 90% or higher:

81%

5%

95%







CUSTOMER FOCUS TEAM

Calls and Emails

- 36,000 calls a year
- 4,740 emails per year
- Average talk time 9 minutes per call
- Average customer wait time 43 seconds

KPIs and Goals (YTD)

- 70% of the calls answered 40 seconds:
- Keep abandon level below 19%:
- Quality Assurance 90% or higher:

79%

7%

94%





CUSTOMER COMMUNICATIONS AND SOCIAL MEDIA SPECIALIST

- Twitter
 - 44K Followers
 - 25 Tweets per day
- Internal emails about rail service delays
- Update rail station signs
- Customer Route Alerts: Transit App and a new program that will allow us to send text messages

UTA

CUSTOMER RELATIONS SPECIALIST

- Customer Service Centers
 - 7am to 6pm, Monday Friday
- Help customers with Information
- Sell UTA fare media
- Support the Lost and Found teams



LOST AND FOUND TEAMS

Incoming Calls

- 21,000 call a year
- Average talk time 2 minutes per call
- Average customer wait time 64 seconds

Goals and KPI's (YTD)

- 80% of the calls answered 20 seconds:
- Keep abandon level below 8%:
- Quality Assurance 90% or higher:

69% **—**10% **—**92% **—**



LOST AND FOUND TEAMS

Found Items

- Average 1,500 items per month
- 18,000 items per year
- Average 19% of items are picked up by customers
- Three locations: Timpanogos Offices; Ogden Transit
 Center and Salt Lake Central Station
- Items are held for 30 days per State Ordinance
- Updating the UTA Policy and reviewing department Standard Operating Procedures (SOP')



HEARING OFFICER AND FINES ADJUDICATION

Civil Citations

- Call or come to the Salt Lake Customer Service Center
- 30 days to protest their citation
- Make payment arrangements or other options based on the customers needs and circumstances



CITATIONS

2018	#	\$	%
Citations	5,290	\$494,300	100%
Open	4,447	\$422,450	85%
Uncollectable	1,552	\$147,275	30%
Possible Collection	2,895	\$275,175	56%
Closed	752	\$ 63,950	13%



CITATIONS

2019	#		\$	%		
Citations	4,127 *	\$	372,750	100%		
Open	3,390	\$	313,925	84%		
Uncollectable	1,279	\$	120,075	32%		
Possible Collection	2,111	\$	193,850	52%		
Closed	737	\$	58,825	16%		
* 2,848 are fare violations						
	through Oct 31					



CURRENT INITIATIVES

- Measure and improve the customer experience through implementing the full circle feedback loop.
- Improve internal communications department, office and agency wide.
- Evaluate "Per Policy and Procedure" customer complaint conclusion.



THANK YOU

Closed Session

- a. Strategy Session to Discuss Collective Bargaining
- b. Strategy Session to Discuss Pending or Reasonably Imminent Litigation



Closed Session



Open Session



Other Business

a. Next meeting: December 11, 2019 at 9:00 a.m.



Adjourn

